



## Shingles, influenza and pneumococcal immunisation programmes

2017





## **Learning objectives**

- Describe the overall programme for shingles, influenza and pneumococcal vaccines
- Explain the aims of each of these programmes
- Classify the type of vaccine used in each programme
- List the vaccines recommended for pregnant women





# On your tables please consider the questions for each of these diseases

#### Shingles, Influenza and Pneumococcus

- 1. Selective or universal programme?
- 2. What are the aims of the programme?
- 3. What type of vaccine/s are used?

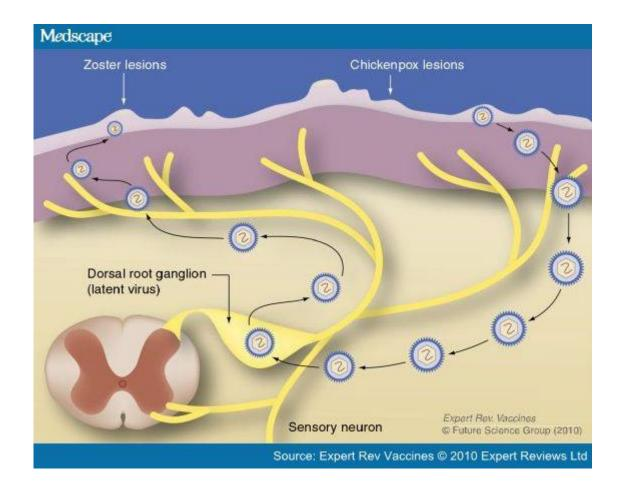




## **Shingles (Herpes Zoster)**

Public Health England





http://www.medscape.com/viewarticle/718534\_2





## **Clinical presentation**







## **Possible complications of shingles**

#### The **most common** complications are:

- Post herpetic neuralgia (PHN)
- Secondary bacterial skin infections

Other less common complications can include

- Ophthalmic Zoster
- Peripheral motor neuropathy
- In severe cases shingles can lead to hospitalisation and death





## Post herpetic neuralgia (PHN)

- Defined as: a pain that persists for, or appears more than 90 days after the onset of the shingles rash
- In 50% persists for 3 to 6 months
- PHN is specifically focused in the area affected by shingles
- PHN is more likely to develop and is more severe in people over the age of 50, with one third of suffers over the age of 80 experiencing intense pain
- The pain may be a constant burning, itching, stabbing or aching pain which is extremely sensitive to touch and is not routinely relieved by common pain killers



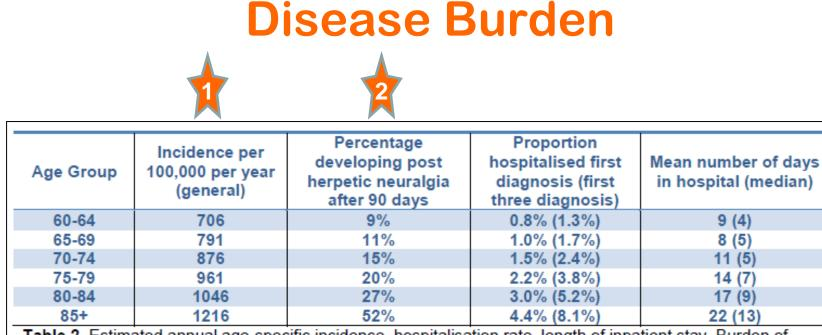


#### **Disease Burden** (pre vaccination programme)

- An estimated 50,000 cases of shingles occur in people aged 70 years and above each year in E&W
- Of these, 14,000 develop a very painful and long lasting condition called Post Herpetic Neuralgia (PHN)
- 1,400 cases of shingles result in hospitalisation







**Table 2.** Estimated annual age-specific incidence, hospitalisation rate, length of inpatient stay, Burden of disease in the immunocompetent population England and Wales (population 2007). Data taken from from van Hoek AJ, Gay N, Melegaro A *et al.* (2009) Estimating the cost-effectiveness of vaccination against herpes zoster in England and Wales.<sup>4</sup>

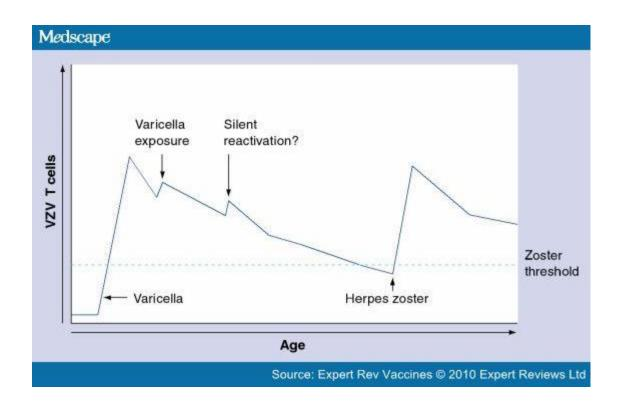
JCVI statement on varicella and herpes zoster vaccines, 29/03/2013:

http://webarchive.nationalarchives.gov.uk/20120907090205/http:/www.dh.gov.uk/prod\_consum\_dh/groups/dh\_digitalassets/@dh/@ab/documents/digitalasset/dh\_133599.pdf









http://www.medscape.com/viewarticle/718534\_2





## Vaccine efficacy

A one dose schedule of Zostavax® was assessed in clinical trials using 17,775 adults aged 70 years and over:

 reduced the incidence of shingles by 38% and provided protection for a minimum of 7 years

For those vaccinated but who later developed shingles, the vaccine

- significantly reduced the burden of illness by 55%
- **significantly** reduced the incidence of PHN by **66.8%**





## Impact & cost effectiveness of vaccination greatest in 70-79yrs of age

- Increase in burden of shingles disease with age
- Decrease in effectiveness of vaccine with age
- Duration of protection not demonstrated
- Lack of knowledge about necessity/efficacy of a 2<sup>nd</sup> dose





# Aim of shingles vaccination programme

## " to lower the incidence and severity of shingles in older people"



## Shingles programme 2016/17



Date of Birth	Age on 1 <sup>st</sup> September 2016	Eligible in 2016/17 (1 <sup>st</sup> September 2016-31 <sup>st</sup> August 2017)	
02/09/45 to 01/09/46	70	Yes – routine cohort	
02/09/44 to 01/09/45	71	Eligible in 2015/16, can be vaccinated *	
02/09/43 to 01/09/44	72	Eligible in 2014/15, can be vaccinated *	
02/09/42 to 01/09/43	73	Eligible in 2013/14, can be vaccinated *	
02/09/41 to 01/09/42	74	no	
02/09/40 to 01/09/41	75	no	
02/09/39 to 01/09/40	76	no	
02/09/38 to 01/09/39	77	no	
02/09/37 to 01/09/38	78	Yes-catch up cohort	
02/09/36 to 01/09/37	79	Eligible in 2015/16, can be vaccinated (only eligible before 80 <sup>th</sup> Birthday)*	
02/09/35 to 01/09/36	80	Were eligible but are no longer	







#### https://www.gov.uk/government/collections/immunisation





#### Vaccine details



- Live attenuated vaccine
- Use within 30 minutes of reconstitution
- Can be administered with pneumococcal and influenza
- 4 week interval between Shingles vaccine and Yellow Fever Vaccine or MMR vaccine. No other restrictions for timing between Shingles and other live vaccines Reference: (Shingles chapter, page 6, Green Book, Feb 2016)

#### Question:

Live vaccines; can everyone receive these safely?





## **Contraindications (1)**

- has had a confirmed anaphylactic reaction to a previous dose of varicella or zoster vaccine
- has had a confirmed anaphylactic reaction to any component of the vaccine, including neomycin or gelatin
- pregnancy





## **Contraindications (2)**

#### **1. Primary or acquired immunodeficiency state due to conditions such as:**

- acute and chronic leukaemias
- lymphoma
- other conditions affecting the bone marrow or lymphatic system
- immunosuppression due to HIV/AIDS (see below)
- cellular immune deficiencies

#### 2.Is receiving immunosuppressive therapy (including high-dose corticosteroids);

For detail of contraindications and precautions refer to online green book and Vaccination against shingles for aduts 2015/16 – Information for heath care professionals accessed from: <u>https://www.gov.uk/government/collections/immunisation</u>

Shingles Vaccination PHE training slide set accessed at:

https://www.gov.uk/government/publications/shingles-vaccination-training-slideset-for-healthcareprofessionals



 following the successful introduction of shingles vaccination in September 2013 in England, there has been a year on year decline in coverage in both the routine (70-year-old) and catch-up (78-year-old) cohorts

	Year 1 (2013/14)	Year 2 (2014/15)	Year 3 (2015/16)
Routine (70y)	50.5%	48.7%	46.0%
Catch-up (78y)	N/A*	48.1%	46.0%

 it is important that general practices consider how they can optimise the uptake of shingles vaccine in eligible patients in order to reduce the significant burden of disease associated with shingles among older adults

> \* To end Feb Slide from 2016 PHE set: Vaccination against shingles (Herpes Zoster)





## **Shingles**

- 1. Selective or universal programme?
- 2. What are the aims of the programme?
- 3. What type of vaccine is used?





#### **Pneumococcal vaccination**

#### Streptococcus pneumoniae







#### **Pneumococcal Infection**

- Causative agent *streptococcus pneumoniae*
- 90 capsular types
- 8-10 capsular types cause 66% of serious infections in adults & 80% invasive infections in children
- Carried in nasopharynx asymptomatically
- Can spread locally causing sinusitis & otitis media
- Invasive pneumococcal disease is a systemic infection causing bacteraemic pneumonia, bacteraemia and meningitis





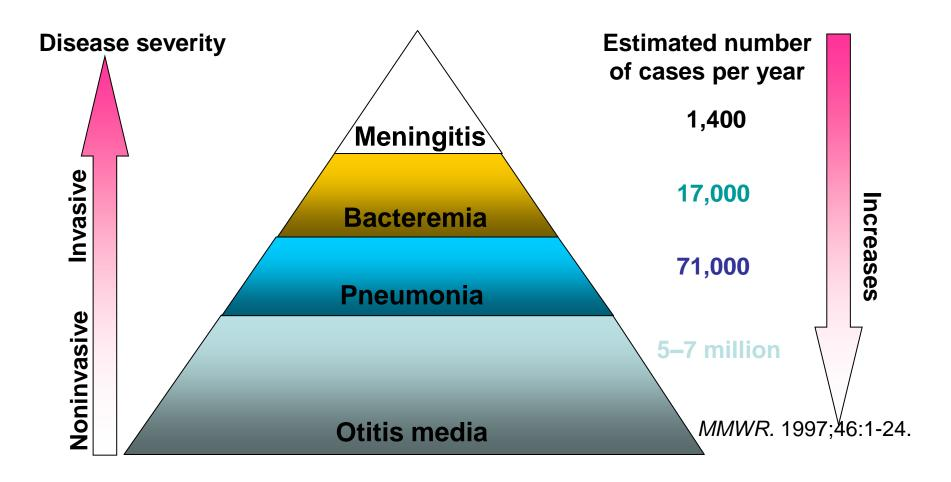
## Epidemiology

- Between 5000-6000 cases of invasive pneumococcal disease (IPD) reported annually
- Peaks during winter months
- Very young
- Elderly
- Absent or non functioning spleen
- Others with impaired immunity





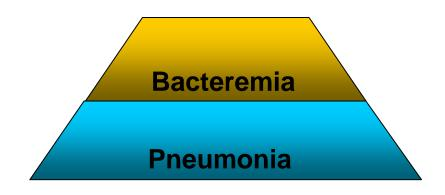
### *Streptococcus pneumoniae*: Disease Burden in Children (US)







# *Streptococcus pneumoniae*: Disease Burden in the elderly







## Pneumococcal immunisation programme objectives

To protect all of those for whom pneumococcal infection is likely to be more common and/or serious, i.e.:

- infants as part of the routine childhood immunisation programme
- those aged 65 years or over
- those aged two months and above in clinical risk groups





## **Clinical Risk Groups**

- Asplenia/splenic dysfunction
- Chronic respiratory disease
- Chronic heart disease
- Chronic kidney disease
- Chronic liver disease
- Diabetes
- Immunosuppression
- Individuals with cochlear implants or cerebrospinal fluid leaks

## Public Health Full details on Online Green Book!



Clinical risk group	Examples (decision based on clinical judgement)	
Asplenia or dysfunction of the spleen	This also includes conditions such as homozygous sickle ce disease and coeliac syndrome that may lead to splenic dysfunction.	
Chronic respiratory disease	This includes chronic obstructive pulmonary disease (COPD), including chronic bronchitis and emphysema; and such conditions as bronchiectasis, cystic fibrosis, interstitia lung fibrosis, pneumoconiosis and bronchopulmonary dysplasia (BPD). Children with respiratory conditions cause by aspiration, or a neurological disease (e.g. cerebral pals with a risk of aspiration. Asthma is not an indication, unless so severe as to require continuous or frequently repeated use of systemic steroids (as defined in Immunosuppression below).	
Chronic heart disease	This includes those requiring regular medication and/or follow-up for ischaemic heart disease, congenital heart disease, hypertension with cardiac complications, and chronic heart failure.	
Chronic kidney disease	Nephrotic syndrome, chronic kidney disease at stages 4 ar 5 and those on kidney dialysis or with kidney transplantation.	
Chronic liver disease	This includes cirrhosis, biliary atresia and chronic hepatitis	
Diabetes	Diabetes mellitus requiring insulin or oral hypoglycaemic drugs. This does not include diabetes that is diet controlled.	
Immunosuppression	Due to disease or treatment, including patients undergoi chemotherapy leading to immunosuppression, bone marrow transplant, asplenia or splenic dysfunction, HIV infection at all stages, multiple myeloma or genetic disorders affecting the immune system (e.g. IRAK-4, NEM complement deficiency)	
	Individuals on or likely to be on systemic steroids for mor- than a month at a dose equivalent to prednisolone at 20mg or more per day (any age), or for children under 20kg, a dose of 1mg or more per kg per day.	
Individuals with cochlear implants	It is important that immunisation does not delay the cochlear implantation.	
Individuals with cerebrospinal fluid leaks	This includes leakage of cerebrospinal fluid such as following trauma or major skull surgery.	



### 2 pneumococcal vaccines





#### Pneumococcal CONJUGATE vaccine (PCV13)

- 13 capsular types Used for:
- Routine infant schedule
- Unimmunised 2-5 yr olds in clinical risk groups
- Severely immuncompromised adults and children >5 years of age

#### Pneumococcal POLYSACCHARIDE Vaccine (PPV)

23 capsular types

#### Used for:

- All adults over 65 years of age
- Individuals in clinical risk groups >2 years of age
- Booster given 5 yearly to patients with no spleen, splenic dysfunction or chronic renal disease

Note:Not immunogenic in young children (<2yrs)







### Pneumococcus

- 1. Selective or universal programme?
- 2. What are the aims of the programme?
- 3. What type of vaccine/s are used?





## Influenza





## Influenza

- Acute viral infection of respiratory tract
- Three types: A, B and C
- Short incubation period 1-3 days
- Symptoms: fever, chills, headache, myalgia
- Gastrointestinal symptoms such as vomiting and diarrhoea may be seen
- Self-limiting for most in 2-7 days





## Possible complications of flu

#### Common:

- Bronchitis
- Otitis media (children), sinusitis
- Secondary bacterial pneumonia
- Less common:
- Meningitis, encephalitis, meningoencephalitis
- Primary influenza pneumonia
- Risk of most serious illness higher in children under 6 months, pregnant women, older people and those with underlying health conditions such as respiratory disease, cardiac disease, chronic neurological conditions or immunosuppression
- Influenza during pregnancy may be associated with perinatal mortality, prematurity, smaller neonatal size and lower birth weight

Slide courtesy of PHE The national flu immunisation programme 2014/15



140

120

100

80

60

40

20

0

8

52

Rate per 100 000

## Flu epidemiology

2010/11

2011/12

2012/13

2013/14

2014/15

2015/16

27

31 35



- flu activity usually between September to March (weeks 37 and 15)
  - impact of flu varies from year to year
- moderate levels of influenza activity seen in 2015/16 season – long and late season
- biggest impact in young adults
- high number admissions to hospital and ICU/HDU admissions – higher than seen in the previous few seasons



Week number

Slide from PHE National flu programme training slide set for health care professionals 2016 to 2017

15

19

23

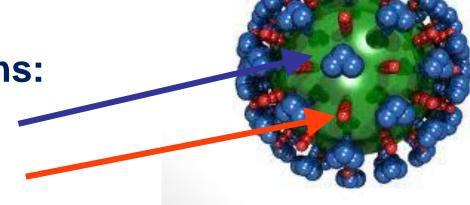




#### Flu A virus

### **Two surface antigens:**

- Haemagglutinin (H)
- Neuraminidase (N)



There are 16 different types of H and 9 different types of N

Slide courtesy of PHE The national flu immunisation programme 2014/15





## **Genetic changes in flu virus**

## Antigenic drift

**Minor** changes in the principal surface antigens occur progressively season to season

## Antigenic shift

**Major** change resulting in emergence of a new subtype Immunity from previous virus may not protect against new subtype thus leading to widespread epidemic or pandemic in a non-immune population



## Annual cycle of the flu vaccine programme



## January to March; Review & planning

- Review of circulating flu strains
- WHO announce vaccine strains
- Vaccine orders placed



#### Sept to Feb; Implementation

- Vaccination starts
- From Oct, flu reports published

### April to June; Assurance

CMO letter published advising;

- groups to be vaccinated
- available vaccines
- data collection arrangements
- GP practice checklist

### July to September; Preparation

- DH imms director publishes final arrangements
- Supplies delivered
- Patients contacted





# Flu vaccine composition 2016/17

- Trivalent vaccines will contain the following three viruses:
- • an A/California/7/2009 (H1N1)pdm09-like virus
- • an A/Hong Kong/4801/2014 (H3N2)-like virus
- • a B/Brisbane/60/2008-like virus
- In addition to the above, the quadrivalent vaccine will also contain:
- B/Phuket/3073/2013-like virus

•None of the influenza vaccines for the 2016/17 season contain thiomersal as an added preservative.

•More detailed information on the characteristics of the available vaccines, including age indications can be found in the Influenza chapter of the Green Book (Immunisation against infectious disease) and the product SPCs.

Slide content from PHE: The national flu immunisation programme 2016/17



works and could bring

rgest number of winter dea



## The Telegraph(online) 6<sup>th</sup> Feb 2015

'It raises serious questions about why millions of elderly Britons who took the flu jab over the winter were not warned that they remained unprotected to certain strains.'

'Ministers may have known almost a year ago there was a strain of influenza circulating which the flu vaccine would not protect against, the Prime Minister's official spokesman has suggested.'

http://www.telegraph.co.uk/news/science/science-news/11395085/Flu-vaccinehealth-officials-knew-of-dangerous-new-strain-last-March.html







- Efficacy calculated at between 50-60% for adults aged 18-65yrs,
- Lower efficacy in elderly although immunisation shown to reduce incidence of severe disease including bronchopneumonia, hospital admissions and mortality
- In 2014/15 the flu vaccine only provided limited protection against infection caused by one particular strain of flu A (H3N2)
- Caused by a mismatch between the A(H3N2) strain selected for the vaccine and the main A(H3N2) strain that circulated
- Throughout the last decade, there has generally been a good match between the strains of flu in the vaccine and those that subsequently circulated

# •Flu vaccination remains the best way to protect people from flu

Slide content from PHE training slide set: The national flu immunisation programme 2015/16





# Influenza immunisation programme





Direct & → Indirect protection

VACCSline





## National flu programme

- 1. Aged 65 years and over
- 2. Aged 6 months or older in clinical risk catorgy;
- Chronic respiratory disease
- Chronic heart disease
- Chronic kidney disease
- Chronic liver disease
- Chronic neurological disease
- Diabetes
- Immunosuppression
- Asplenia or dysfunction of the spleen
- Morbid Obesity adult BMI ≥ 40kg/m<sup>2</sup>

- 3. Pregnant women
- 4. People living in long stay residential or other long stay care homes
- 5. Carers
- 6. Health Care Workers







# Rationale: Clinical Risk Groups/over 65's

• To offer protection to those who are at most risk of serious illness or death should they develop flu



National flu programme

# inactivated flu vaccine can be safely and effectively administered during any trimester of pregnancy

No study to date has demonstrated an increased risk of either

maternal complications or adverse fetal outcomes associated

- influenza infection Studies on safety of flu vaccine in pregnancy show that •
- The vaccine reduces adverse maternal outcomes attributed to •
- The vaccine provides passive immunity to the foetus, which • can protect the infant for up to 6 months following delivery
- Flu vaccination reduces the risk of prematurity and the risk of • low birth weight

Public Health

England

•

with inactivated flu vaccine











# **Other groups to vaccinate**

- Those living in long-stay residential care homes or other long-stay care facilities: where rapid spread is likely to follow introduction of infection and cause high morbidity and mortality (this does not include prisons, young offender institutions, university halls of residence etc.)
- Those who are in receipt of a carer's allowance, or those who are the main carer of an elderly or disabled person whose welfare may be at risk if the carer falls ill
- Health and social care staff in direct contact with patients/service users (they should be vaccinated by their employer as part of an OH programme)







# **Rationale: Healthcare Workers**

- Protects them & reduces risk of spreading flu to their patients, service users, colleagues and family members
- Significantly lowers rates of flu-like illness, hospitalisation and mortality in older people in healthcare settings
- Reduces transmission of flu to vulnerable patients, some of whom may have impaired immunity that may not respond well to immunisation
- Reduces sickness absences and contributes to keeping the NHS and care services running through winter pressures
- Frontline health and social care workers have a duty of care to protect their patients and service users from infection.





# Types of flu vaccines

- •Two main types of vaccine available:
  - inactivated by injection
  - live attenuated by nasal application
- None of the flu vaccines can cause clinical influenza in those that can be vaccinated
- Trivalent: flu vaccines contain two subtypes of Influenza A and one type B virus
- Quadrivalent vaccines contain two subtypes of Influenza A and both B virus types\*

As quadrivalent vaccines contain both lineages of B viruses and therefore may provide better protection against the circulating B strain(s) than trivalent flu vaccines, **the live intranasal vaccine offered to children aged 2 years and over is a <u>quadrivalent</u> <b>vaccine, as is the inactivated vaccine recommended for children aged 3 years and above who cannot receive live attenuated vaccine.** 

 \*Quadrivalent inactivated flu vaccine only authorised for children aged 3 years and older.

Slide content from PHE: The national flu immunisation programme 2016/17





progr

## Flu vaccines

	TETRAvalent (4 in 1)	TRIvalent (3 in1)	Age range		
Live attenuated intranasal vaccine (LAIV)	YES (Fluenz Tetra)		2-17 years		
Inactivated intramuscular vaccines	Only one product (Fluarix Tetra from 3 yrs of age)	Usually trivalent	Used from 6 mths of age. Not all IM products are licensed in this age group (some from 3 or 5 years). Must vaccinate in line with SPC.		
Inactivated intradermal vaccines		YES	Different products for 18-59 yr olds and 60 years plus		
			National flu programme		





# National flu programme

- A single dose of flu vaccine offered each year
- For children 2 17 yrs of age, LAIV is vaccine of choice
- If contraindicated, **tetra**valent IM should be given (from 3 yrs age)
- If <9 yrs of age and first year receiving flu vaccine, a 2<sup>nd</sup> dose is given at least 4 weeks later

CAUTION: Some children in clinical risk groups will also be in the age groups in the childhood flu programme

National flu programme

# Live attenuated influenza vaccine

- a live attenuated intranasal spray is the recommended vaccine for the childhood flu programme
- the live attenuated influenza vaccine (LAIV) has been shown to be more effective in children compared with inactivated influenza vaccines
- it may offer some protection against strains not contained in the vaccine as well as to those that are and has the potential to offer better protection against virus strains that have undergone antigenic drift
- since this vaccine is comprised of weakened whole live virus, it replicates natural infection which induces better immune memory (thereby offering better long-term protection to children than from the inactivated vaccines)
- in addition to being attenuated (weakened), the live viruses in LAIV have been adapted to cold so that they cannot replicate efficiently at body temperature
- LAIV has a good safety profile in children aged two years and older





a number of different manufacturers produce flu ٠ vaccines. Those available for 2016/17 season are listed in 'The national flu immunisation programme 2016/17' letter available on PHE website

England

- most of the inactivated vaccines are ٠ administered by intramuscular injection, although one vaccine (Intanza®) is administered by the intradermal route
- all currently available flu vaccines are prepared ٠ from viruses grown in embryonated hens' eggs details of ovalbumin content available in the product SPC
- some flu vaccines are restricted for use in • particular age groups. The SPC for individual products should always be referred to when ordering vaccines for particular patients

Supplier	Name of	Vaccine tune	Ago indications	Contact	
Supplier		Vaccine type	Age indications	details	
product AstraZeneca Fluenz		Live attenuated,	From 24 months to	0845 139	
UK I td	Tetra ▼	nasal	less than 18 years	0045 155	
ONLIG	icua i	Habai	of age		
GSK	Fluarix <sup>™</sup>	Split virion	From three years	0800 221	
USIX	Tetra ▼	inactivated virus	rion unee years	441	
MASTA	Imuvac®	Surface antigen, From six months		0113 238	
MASTA	interace	inactivated virus		7552	
	Inactivated	Split virion,	From six months		
	Influenza	inactivated virus			
	Vaccine				
	(Split Virion)				
	BP				
Mylan (BGP	Influvac®	Surface antigen,	From six months	0800 358	
Products)		inactivated virus		7468	
	Imuvac®	Surface antigen,	From six months	]	
		inactivated virus			
	Influenza	Surface antigen,	From six months		
	vaccine,	inactivated virus			
	surface				
	antigen,				
	inactivated				
Pfizer	CSL	Split virion,	From five years	0800 089	
Vaccines	Inactivated	inactivated virus		4033	
	Influenza				
	Vaccine			-	
	Enzira®	Split virion	From five years		
6	In the last	Inactivated virus	E	0000.005	
Sanofi	Inactivated	Split virion, inactivated virus	From six months	0800 085	
Pasteur	Influenza	inactivated virus		5511	
MSD	Vaccine (Split Virion)				
	(Split Virion) BP				
	Intanza®15	Split virion,	60 years of age		
	µg	inactivated virus	and over		
Seqirus	Agrippal®	Surface antigen,	From six months	08457 451	
Vaccines		inactivated virus		500	
Ltd,					
formerly					
Novartis					
Vaccines					







# LAIV

- LAIV: more effective in children compared with inactivated influenza vaccines
- It may offer some protection against strains not contained in the vaccine as well as to those that are
- Since this vaccine is comprised of weakened whole live virus, it replicates natural infection which induces better immune memory (thereby offering better long-term protection to children than from the inactivated vaccines)

## VACCSline

Public Health England



# **Inactivated flu vaccines**

- A number of different manufacturers produce flu vaccines. Those available for 2015/16 season are listed in the June 2015 Vaccine Update
- Most of the inactivated vaccines are administered by intramuscular injection, although one vaccine (Intanza®) is administered by the intradermal route
- Most flu vaccines are prepared from viruses grown in embryonated hens eggs – details of ovalbumin content available in Vaccine Update June 2015 and product SPC
- Some flu vaccines are restricted for use in particular age groups. The SPC for individual products should always be referred to when ordering vaccines for particular patients

#### Vaccine update: Issue 230, June 2015

Influenza vaccines for the 2015/16 influenza season (note the ovalburnin content is provided in units of µg/ml and µg/dose

Supplier	Name of product	Vaccine type	Age indications	Ovalbumin content µg/ml (µg/dose)	Contact details	
AstraZeneca UK Ltd	Fluenz Tetra 🛡	Live attenuated, nasal	From 24 months to less than 18 years of age	≤1.2 (≤0.24/0.2mi dose)	Fluenz Tetra for use in the national children flu programme should be ordered through ImmForm** Otherwise: 0845 139 0000	
GSK	Fluarix Tetra 🔻	Split virion inactivated virus	From three years	≤0.1 (≤0.05/0.5ml dose)	0800 221 441	
MASTA	Agrippal	Surface antigen, inactivated virus	From six months	≤0.4 (≤0.2/0.5mL dose)		
	Influvac	Surface antigen, inactivated virus	From six months	0.2 (0.1/0.5ml dose)	0113 238 7552	
	Imuvac	Surface antigen, inactivated virus	From six months	0.2 (0.1/0.5ml dose)		
	Inactivated Influenza Vaccine (Split Virion) BP	Split virion, inactivated virus	From six months	≤0.1 (≤0.05/0.5ml dose)		
Mylan, formerly Abbott Healthcare	Influvac	Surface antigen, inactivated virus	From six months	0.2 (0.1/0.5ml dose)	0800 358 7468	
	Imuvac	Surface antigen, inactivated virus	From six months	0.2 (0.1/0.5ml dose)		
Novartis Vaccines	Agrippal	Surface antigen, inactivated virus	From six months	≤0.4 (≤0.2/0.5mL dose)	08457 451 500	
	Optaflu	Surface antigen, inactivated virus, prepared in cell cultures	From 18 years	No ovalbumin		
Pfizer Vaccines	bioCSL generic influenza vaccine	Split virion, inactivated virus	From five years	≤2 (≤1/0.5ml dose)	0800 089 4033	
	Enzira	Split virion inactivated virus	From five years	≤2 (≤1/0.5ml dose)		
Sanofi Pasteur MSD	Inactivated influenza vaccine (split virion) BP	Split virion, inactivated virus	From six months	≤0.1 (≤0.05/0.5ml dose)	0800 085 5511	
	Intanza 15 micrograms	Split virion, inactivated virus	60 years of age and over	≤0.24 (≤0.024/0.1ml dose)		

None of the influenza vaccines for the 2015/16 season contains thiomersal as an added preservative. \*\* In England, this vaccine should be ordered online via the ImmForm website (https://portal.immform.dh.gov.uk/)

Vaccine Update Issue 230 June 2015

Slide content from PHE training slide set: The national flu immunisation programme 2015/16





## Key messages

- Flu immunisation is one of the most effective interventions immunisers can provide to reduce harm from flu and pressures on health and social care services during the winter
- Increasing flu vaccine uptake in clinical risk groups is important because of increased risk of death and serious illness if people in these groups catch flu
- For a number of years only around half of patients aged six months to under 65 years in clinical risk groups have been vaccinated
- Influenza during pregnancy may be associated with perinatal mortality, prematurity, smaller neonatal size, lower birth weight and increased risk of complications for the mother
- Vaccination of health and social care workers protects them & reduces risk of spreading flu to their patients, service users, colleagues and family members

# Slide content from PHE training slide set: The national flu immunisation programme 2015/16

## NHS

# SEVEN ELEMENTS TO RUNNING A SUCCESSFUL FLU CAMPAIGN

#### COMMUNICATION

- Tailor your strategy to your organisation
- Mix up your communications channels Twitter, intranet, email
- Keep staff updated throughout your campaign

#### SUPPORT - ALL HANDS ON DECK

- Have a champion to provide leadership at a senior level
- Seek involvement from the board to the ward
- Get buy-in from management to lead by example

#### PEER VACCINATION

- Use peer vaccinators
- Train clinical directors to vaccinate staff
- Utilise staff on adapted working / light duties



#### REWARDS

- Use incentives in your campaign
- Incentives don't need to cost a lot be creative
- A small treat can have a big impact

#### **BALANCED FLU TEAM**

- Include staff from all parts of your organisation
- Get a good skills mix think communications to clinical
- A diverse team will strengthen your campaign

#### **MYTHBUSTING**

- Include mythbusting in your communications
- Use clinical evidence for support
- Challenge misconceptions

### ACCESSIBILITY

- Set up a mobile flu vaccination clinic
- · Reimburse your staff if they buy their jab externally
- Hold drop-in clinics at staff events











- Flu Plan and Supporting Letter detailing 2016/17 flu programme Department of Health, Public Health England, NHS England. Published 26 May 2016. Available at: <u>https://www.gov.uk/government/publications/flu-plan-winter-2016-to-2017</u>
- Green Book Influenza chapter Available at: <u>https://www.gov.uk/government/collections/immunisation-against-infectious-disease-the-green-book</u>
- Leaflets, posters, Q&As and other resources to support the annual flu programme Available at: <u>https://www.gov.uk/government/collections/annual-flu-programme</u>
- A video for health professionals on how to administer the LAIV vaccine produced by NHS Education for Scotland is available at <u>http://www.nes.scot.nhs.uk/education-and-training/by-theme-initiative/public-health/health-protection/seasonal-flu.aspx</u>
- Summary of Product Characteristics (SPC) for flu vaccines are available at <a href="http://www.medicines.org.uk/emc/">http://www.medicines.org.uk/emc/</a>
- PGD templates for flu vaccines <a href="https://www.gov.uk/government/collections/immunisation-patient-group-direction-pgd">https://www.gov.uk/government/collections/immunisation-patient-group-direction-pgd</a>
- Find out more about **antibiotic resistance**, other ways to reduce its rise and how you can help through <u>www.antibioticguardian.com</u>







#### Slide content from PHE: The national flu immunisation programme 2016/17





# Influenza

National flu programme

- 1. Selective or universal programme?
- 2. What are the aims of the programme?
- 3. What type of vaccine/s are used?

VACCSline





# **Pregnant Women**

VACCSline



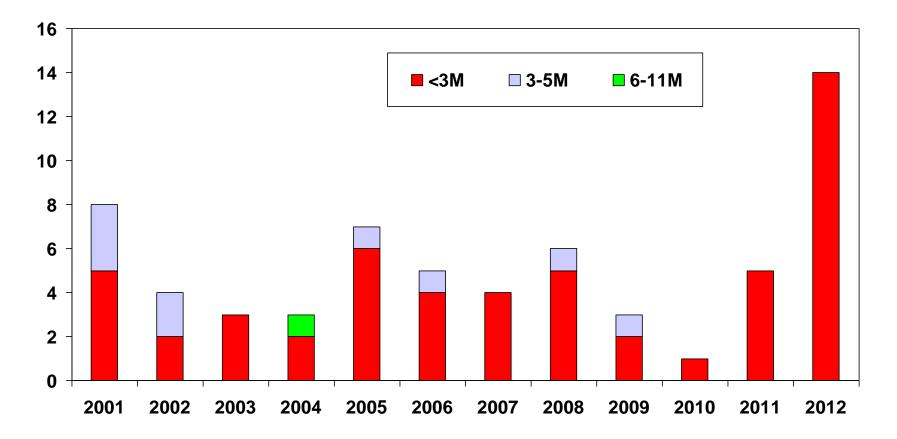


# Vaccines for pregnant women

- Flu vaccine: given at any stage of pregnancy during the flu season
- Pertussis (whooping cough) vaccine: given from 16 weeks gestation ideally after their foetal anomaly scan (usually at around 20 weeks).

Question: when a pregnant woman is vaccinated is the baby protected through active or passive immunity?



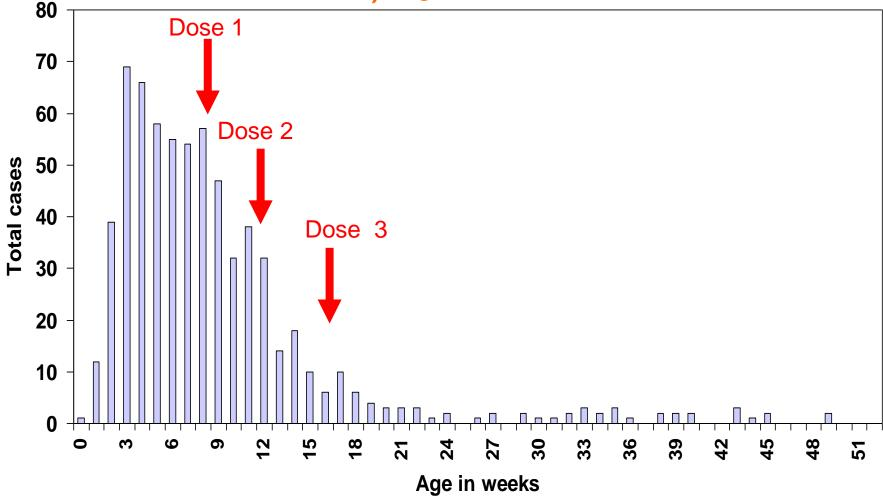


Sources: lab confirmed cases, certified deaths, Hospital episode statistics, GP registration details



## Public Health Confirmed cases in infants under 1 year, England by week of age at onset\* (2011-end August

**2012)** England and Wales



\* Where provided; specimen date used when onset not available





# Immunity against pertussis

- Vaccination against pertussis does *not* give life-long immunity
- Individuals who have previously had pertussis can become re-infected and spread infection to others
- This spread of infection is important, particularly in children too young to be vaccinated







## Why vaccinate pregnant women?

The immunity acquired by vaccination will be passed **across the placenta** by **antibodies** and protect the baby in the **first few weeks of life**, when they are most at risk of **serious complications** if they become infected with pertussis



© NHS Scotland/Crown Copyright

Slide courtesy of PHE Vaccination against pertussis for pregnant women





## Why vaccinate pregnant women against pertussis

## Helps protect the baby

 Babies born to mothers vaccinated at the recommended time during pregnancy should have higher levels of antibodies than those born to unvaccinated mothers, which should help protect the infant until they start receiving their own immunisations

## Helps protect the mother

• Reduces the risk of the mother **catching pertussis** and passing it on to the young infant



<sup>©</sup> NHS Scotland/Crown Copyright

Slide courtesy of PHE Vaccination against pertussis for pregnant women





# **Pertussis vaccine**

- Takes around 2 weeks for Mum to develop high levels of antibodies
- Give from 16 weeks of pregnancy ideally after their foetal anomaly scan (usually at around 20 weeks).
- Immunisation in the second trimester significantly increased neonatal antibodies compared to third trimester
- If second trimester has passed still give right up until baby is vaccinated themselves at 8 weeks of age
- Should be given in each pregnancy

http://laboratorysciencereview.tumblr.com/post/12876668153/actively-and-passively-acquired-immunity

IgG can cross the placenta

VACCSline



Please ensure that you use the correct vaccine and that you accurately record the brand and batch number



Ensure that all those administering the vaccine are familiar with the product



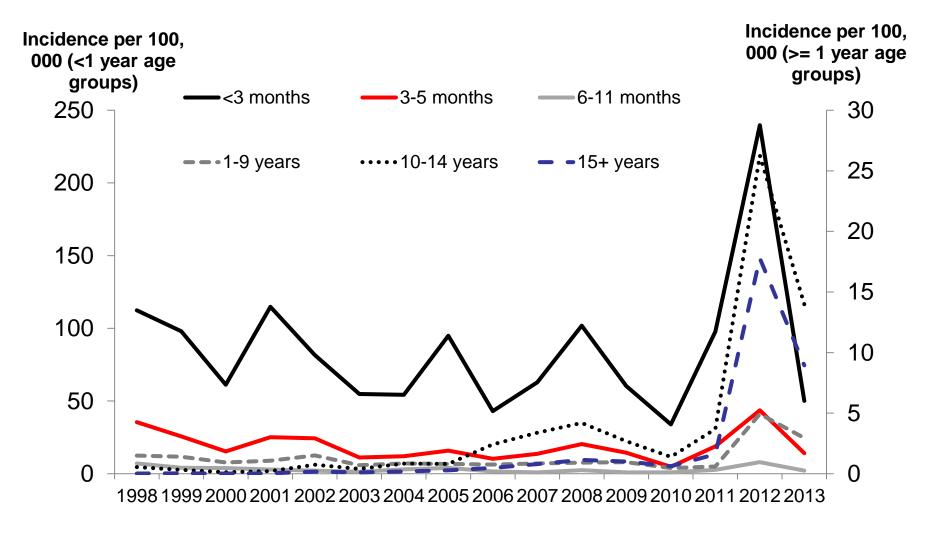


# Is the programme working?

- In 2014, JCVI recommended that the temporary pertussis vaccination programme for pregnant women be continued for at least a further 5 years.
- Success of the vaccination programme in saving infant lives
- Continued increase in pertussis incidence.
- Babies born to vaccinated mothers are 90% less likely to get disease than babies whose mothers were unvaccinated.



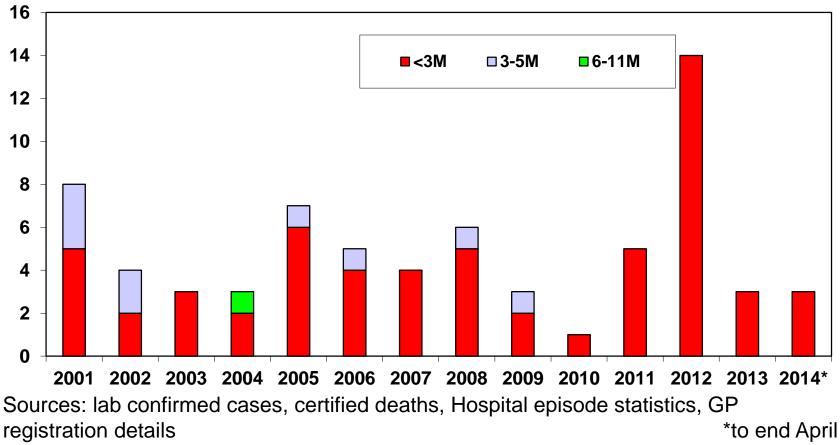
## Annual age specific laboratory confirmed pertussis incidence rates 1998 – 2013: England







# Reconciled deaths from pertussis in infants England only







# The situation in 2016

- Numbers of deaths in babies born in the three and a half years since the maternal vaccination programme was introduced has fallen, in England, there have been a further 16 deaths in babies aged ten weeks or younger with confirmed pertussis during this time.
- Only two of these babies had mothers who were vaccinated during pregnancy and in both cases, vaccination was too close to delivery to confer optimal passive protection to the infant.

Vaccination against pertussis (Whooping cough) for pregnant women- 2016 Information for healthcare professionals <u>https://www.gov.uk/government/uploads/system/uploads/attachment\_data/file/529956/F</u> <u>V\_JUNE\_2016\_PHE\_pertussis\_in\_pregnancy\_information\_for\_HP\_.pdf</u>

